CLASS :UKG DATE: 7.05.2020 to 20.05.2020

KERALA PUBLIC SCHOOLS ACADEMIC YEAR 2020-21 HOME ASSIGNMENT

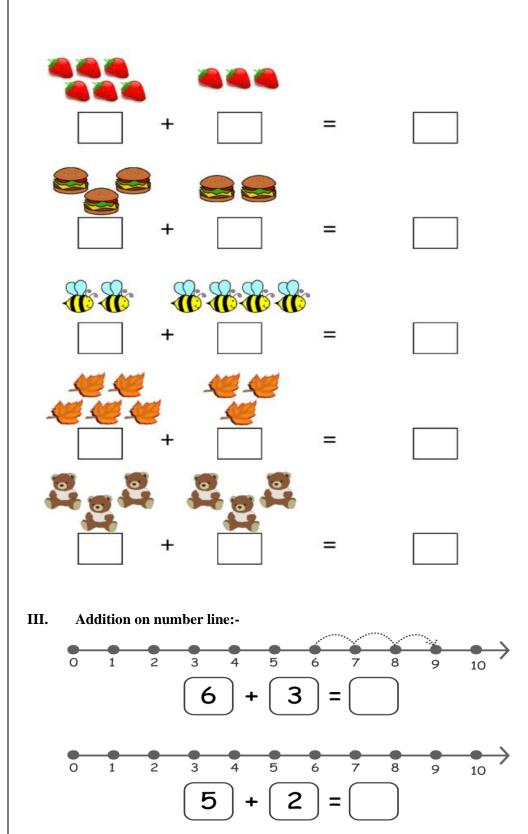


ATE: 7.05.2020	LO 20.05.2020 REMAIN POLICE SCHOOLS
SUBJECT	ASSIGNMENT
MATHS	Instructions to be followed:
	• Children have to say 1-100 orally.
	 Children should be able to recognize numbers 1-00 and should be able to count different objects around.
	• According to the weather the child has to draw sunny 77, cloudy or rainy
	on top of the date towards the left margin.
	 Begin with the date on the left margin .
	• Write the C.W. or H.W. below the date written.
	• The child has to write in their old maths notebook or maths rough notebook in the correct
	formation .
	Note: The parent has to make the child do the work in front of them following each instruction very seriously or else the work will be dirty and will not be as expected.
	Please let the child complete the work on their own. Parents are requested to
	supervise their work and help in explaining whatever required but please don't write
	for them

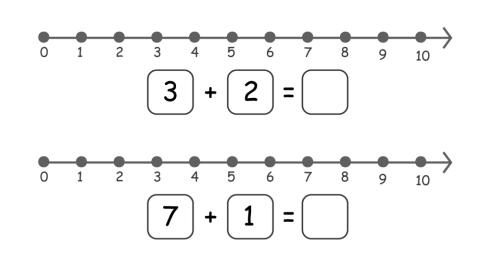
Please click on the link given below to learn about the concept of before ,after and between. https://youtu.be/wey-hV172IU

Write what comes before , between and after. After Before Between 6_ 29_ 17____ 39_ ie Moffatt . The Moffatt Girls

I.



II. Picture addition. Count the objects, write the numbers and find the sum.



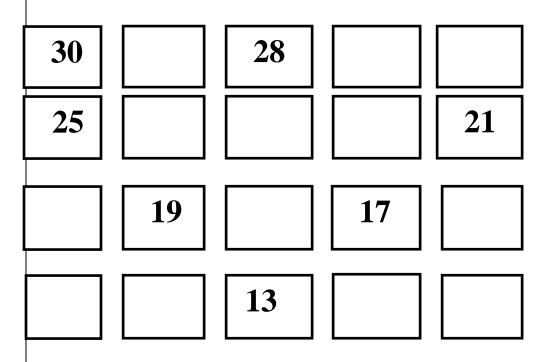
IV. Add the following:-

9 + 2	6 <u>+ 3</u>	8 + 4	5 <u>+ 5</u>	7 + 6
+ 7	2 + 8	<u>+ 9</u>	1 + 8	9 + 8
8 + 8	7 <u>+ 8</u>	_ <u>+ 8</u>	5 + 6	<u></u> <u>4</u> <u>5</u>
			7 <u>+ 5</u>	
7 <u>+ 3</u>	7	_ <u>+ 5</u>	6 + 4	<u>+ 3</u>
+ 2	5 <u>+ 4</u>	5 + 3	4 + 3	4 + 2

Please click on the link given below to learn about the concept of backward counting.

https://youtu.be/IXx7hyimphE

V. Fill in the blanks. Count backward and write.



Please click on the link given below to learn about the concept of Greatest and smallest numbers.

https://youtu.be/fmY4n6gknxo

VI. Circle the smallest number:


47	6	20	34
32	25	11	8
26	19	49	13

Please click on the link given below to learn about the concept of Ascending and descending order.

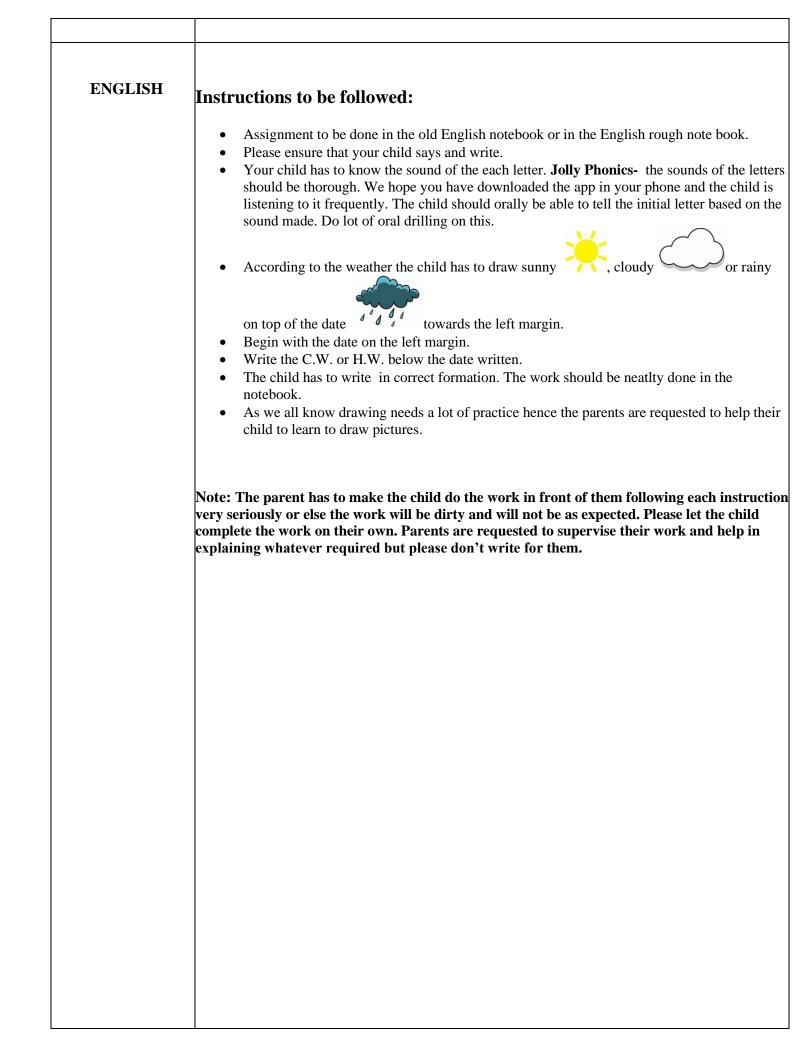
https://youtu.be/dQNk-Sm26mI

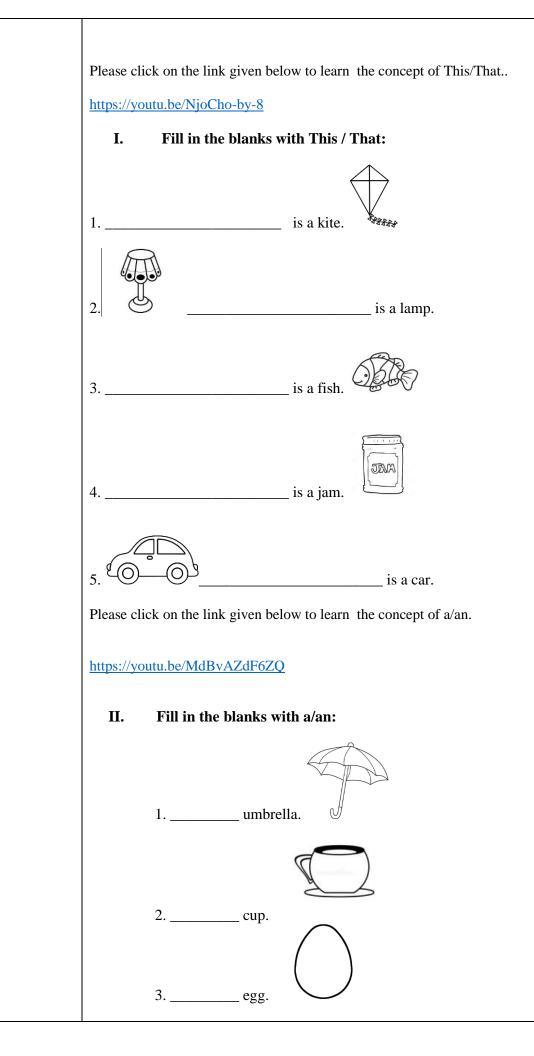
VII. Arrange in ascending order (Small to big)

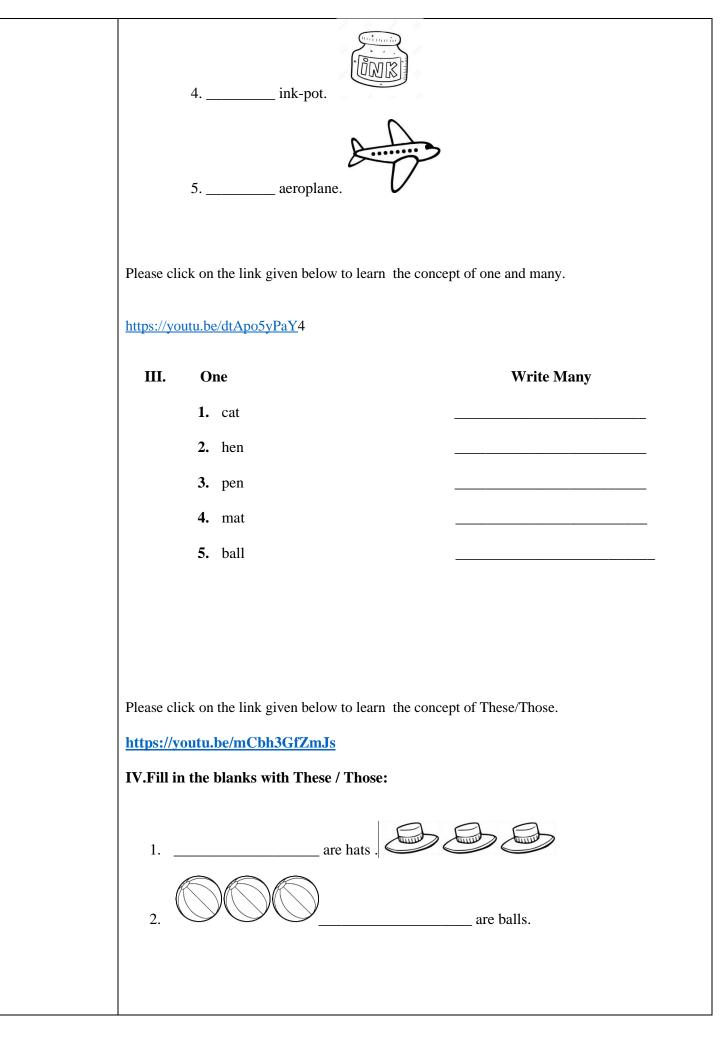
2	5	1	6	3
8	1	2	7	6
	-		,	
5	6	1	9	7
			_	
8	10	3	5	6
8	10	3	5	6
8	10 7	3	5	6 10

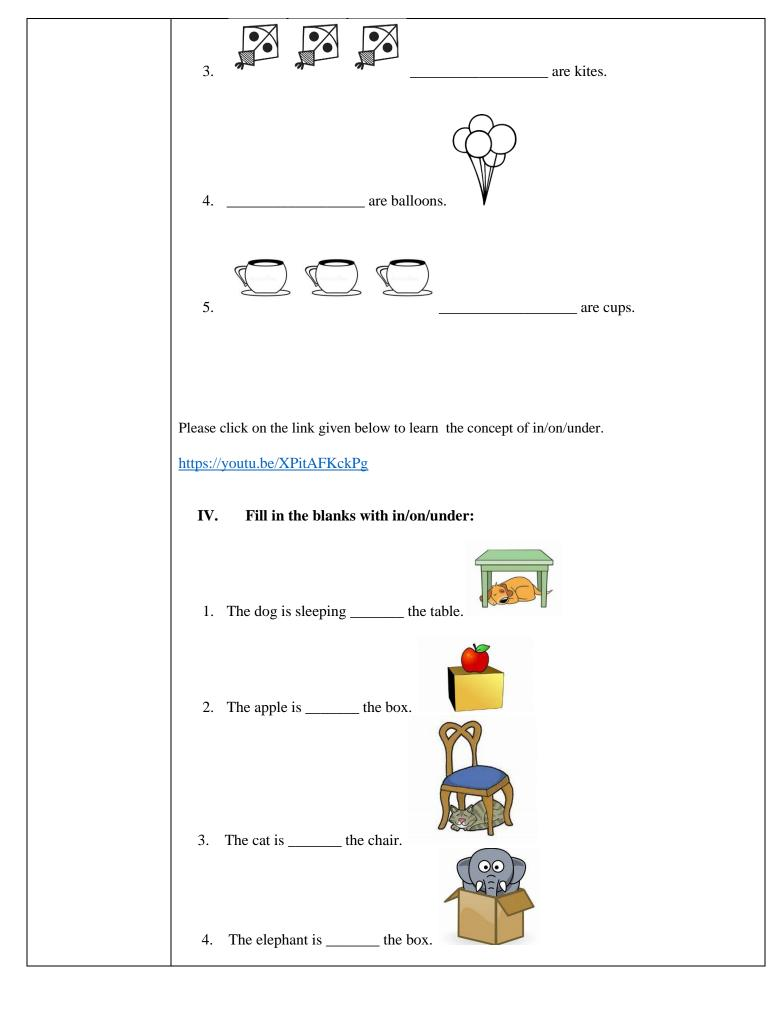


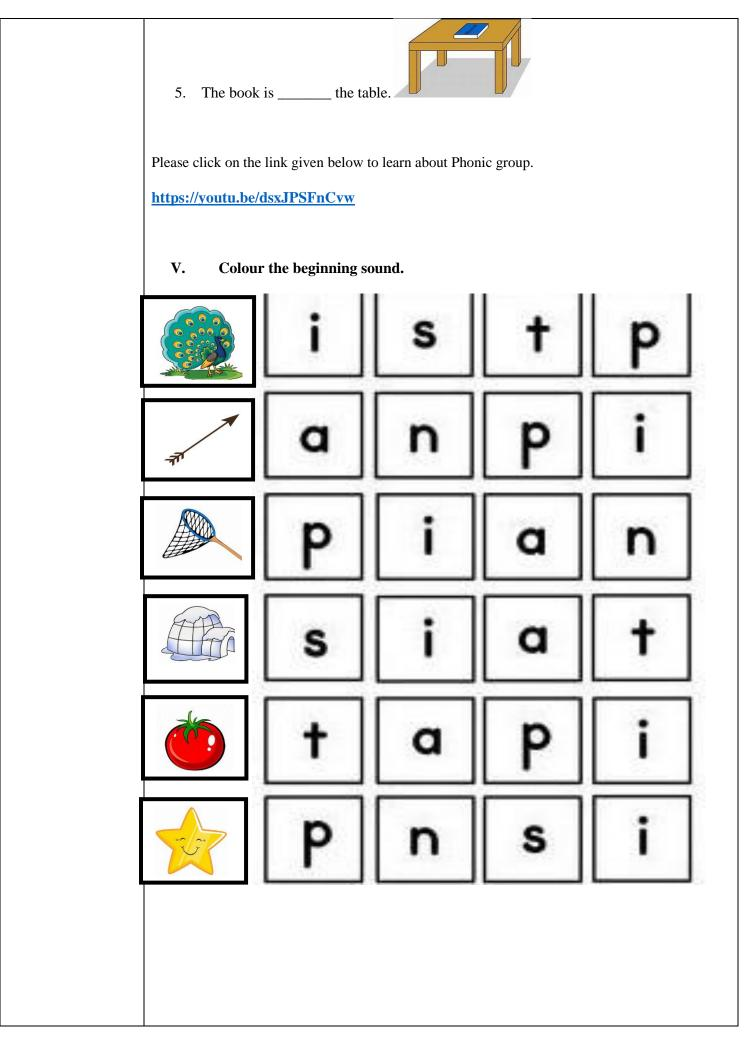
3	6	1	2	4
5	8	3	7	1
2	9	6	3	7
10	1	5	9	4
7	9	8	10	3

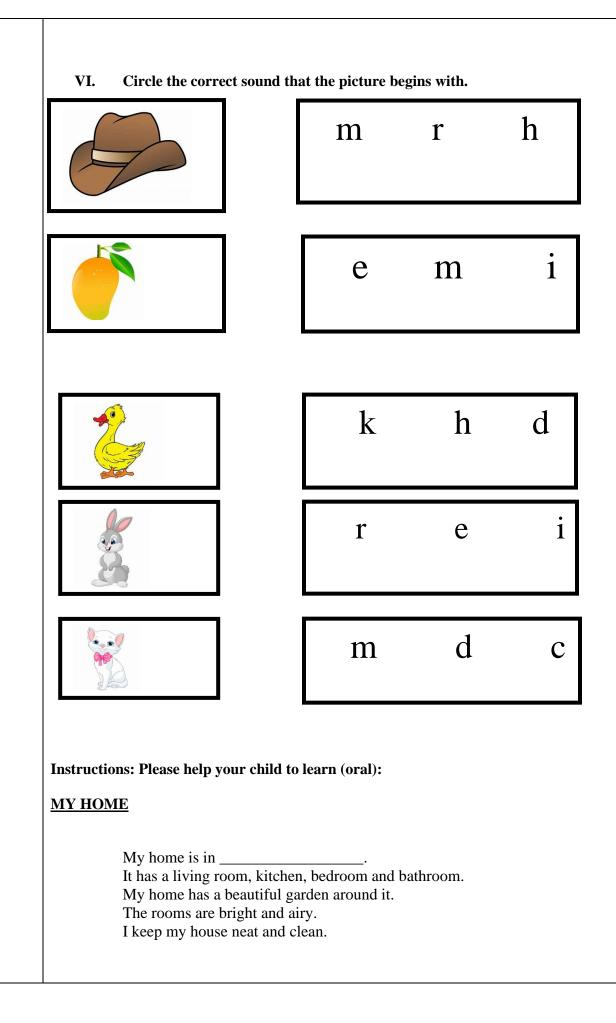


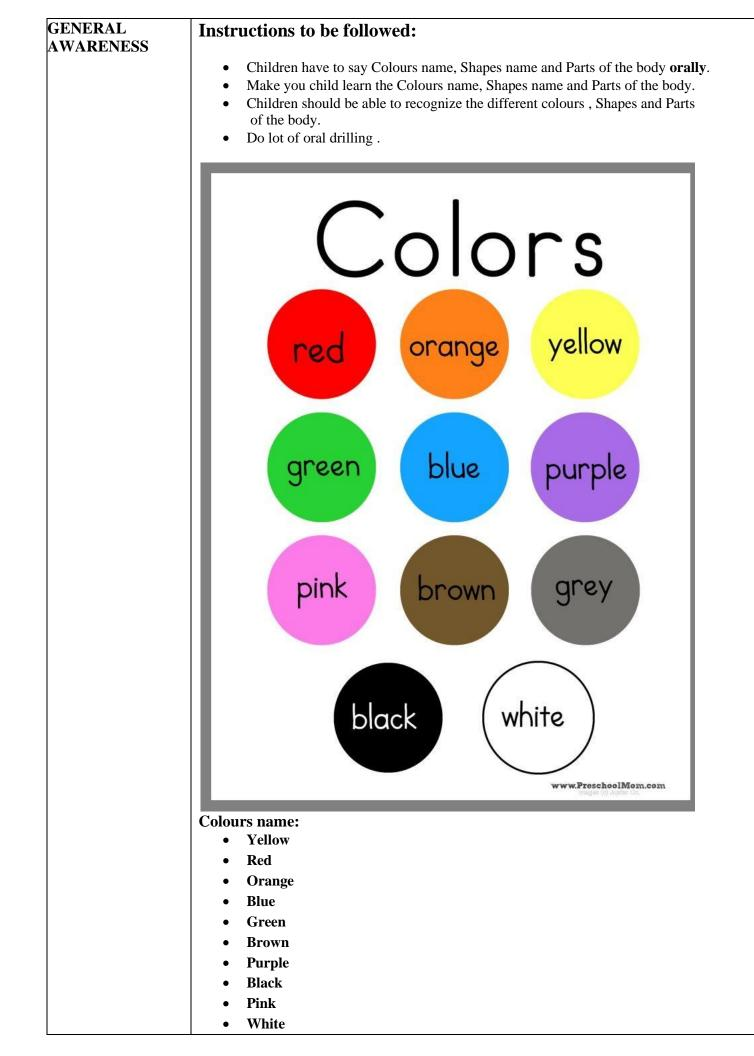




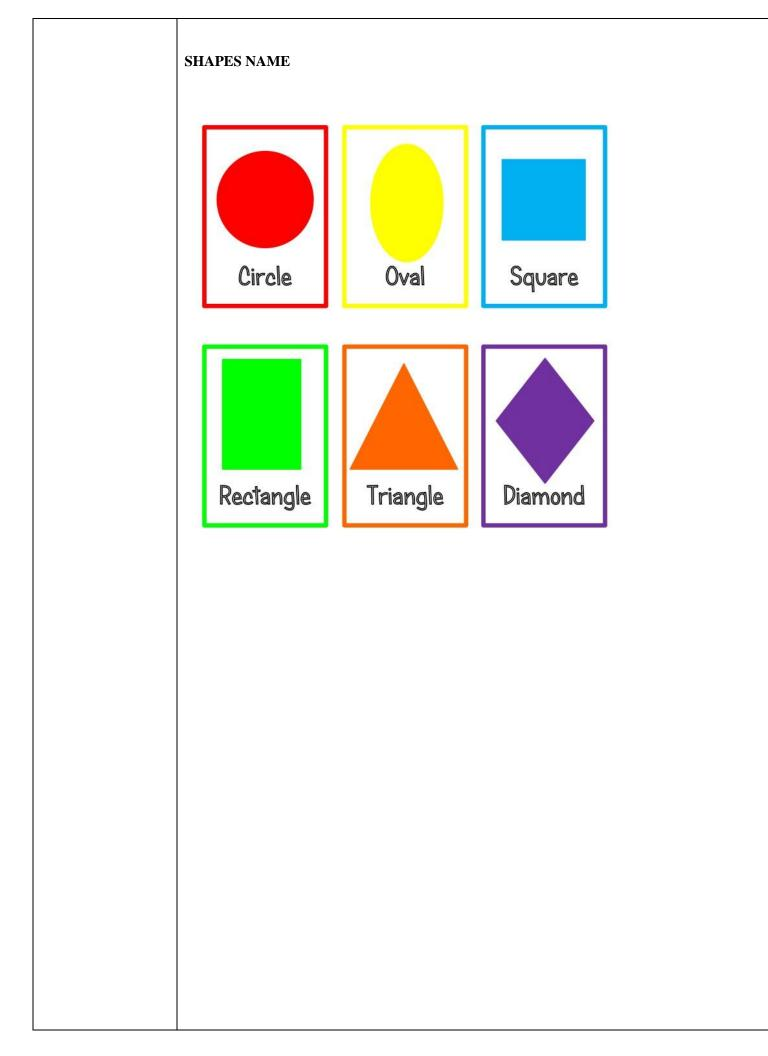


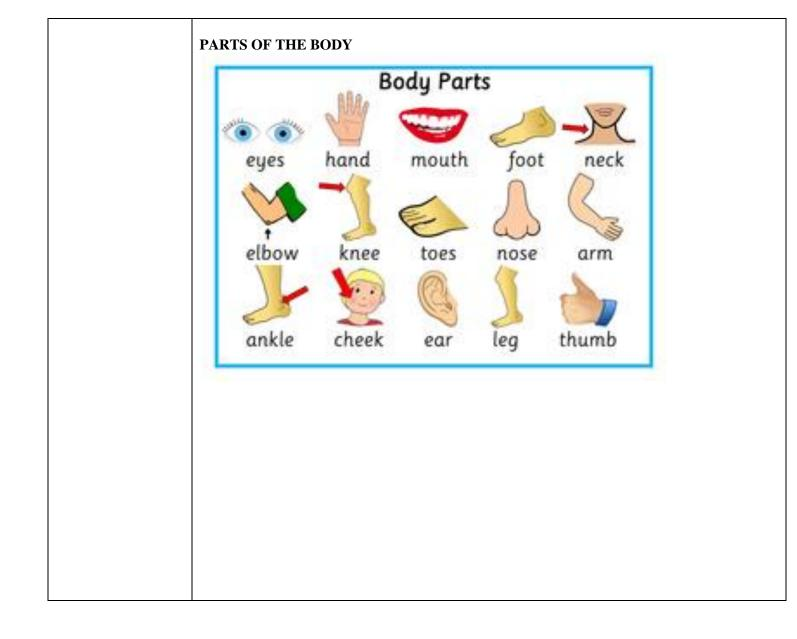


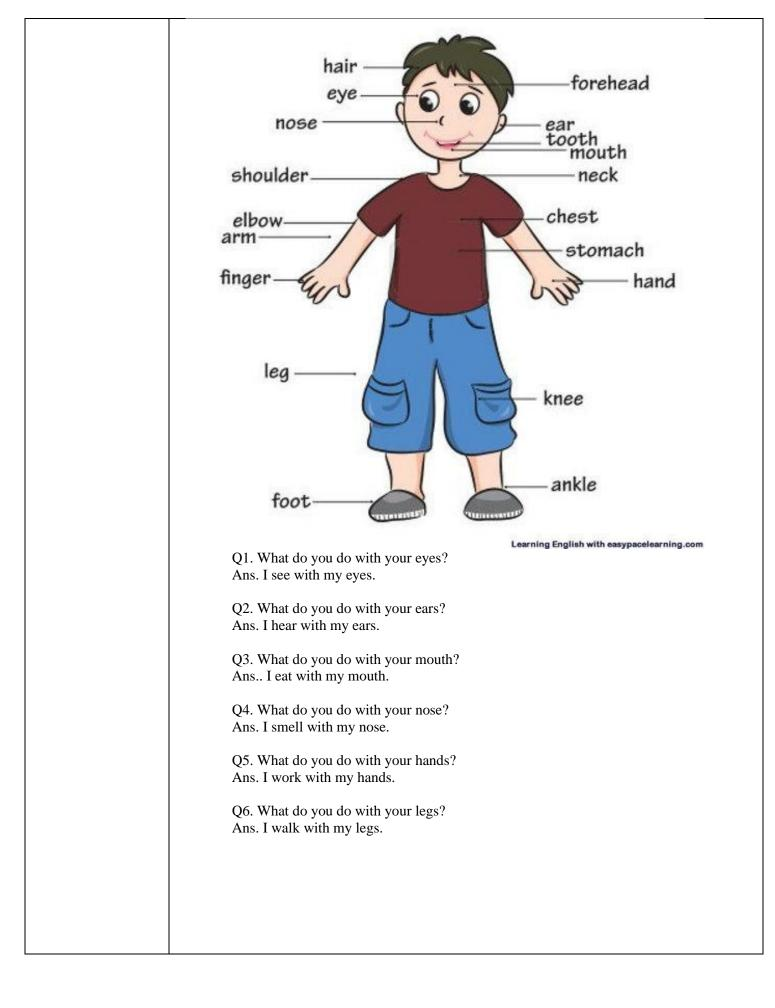




Q1. What is the colour of the crow? Ans. A crow is black. **Q2.** What is the colour of the sun? Ans. The sun is yellow. Q3. What is the colour of a brinjal? **Ans.** A brinjal is **purple**. **Q4**. What is the colour of an egg? Ans. An egg is white. **Q5.** What is the colour of a leaf? Ans. A leaf is green. **Q6.** What is the colour of an orange? Ans. An orange is orange. **Q7.** What is the colour of an apple? Ans. An apple is red. **Q8.** What is the colour of the sky? Ans. The sky is blue. **Q9.** What is the colour of a lotus? Ans. A lotus is pink. **Q10.** What is the colour of a chocolate? Ans. A chocolate is brown.







SUB : HINDI



STD:UKG

:- दिए गए कार्य को पेंसिल से साफ सुथरा लिखें
ः- अक्षरों) के बनावट पर ध्यान दें
:- (क, फ, व, ख, स) इन अक्षरों का अभ्यास करें
;- एक पेज पर एक ही अक्षर का अभ्यास करें

. <u> </u>	ᄍ	本	
-17	-11	-17	-17
I			
	1		
Ē			
1	I	1	•



SUB : HINDI

STD:UKG

	щ	म्	
i			
[
r			i
r			



STD:UKG

<u> </u>	<u> </u>	<u>व</u>	ਕ

SUB : HINDI



SUB : HINDI

STD:UKG

ख	ख	ख	म्ब
	9	9	5
ļ			
₽			
•	•		•



STD:UKG

स	स	स	स
I		1	I .

Dr.Rachana Nair Director Academics